### The IBIT Report

In Partnership with the Association for Information Systems

Munir Mandviwalla Crystal Harold Maria Boggi



The Association for Information Systems & Temple University, Fox School of Business

# INFORMATION SYSTEMS JOB INDEX

— 2017 —

LEARN ABOUT CAREERS IN INFORMATION SYSTEMS





### **INFORMATION SYSTEMS** JOB INDEX 2017

#### **EDITORIAL TEAM**

**Munir Mandviwalla Temple University** 

**Crystal Harold** Temple University

Maria Boggi Temple University

**Wyndetryst Graphic Design Studio** Design & Editing | www.wyndetryst.com

Joseph Allegra Photography

### **NATIONAL ADVISORY BOARD**

**Susan Brown** University of Arizona

**Shawn Curley** University of Minnesota

Jane Fedorowicz Bentley University

Robert G. Fichman **Boston College** 

Joey George Iowa State University

**David Hale** University of Alabama

Tim Hill San Jose State University

Sirkka Jarvenpaa University of Texas, Austin

**Lorne Olfman** Claremont Graduate University

**Robin Poston** University of Memphis

**Jayesh Prasad** University of Dayton

**Bala Ramesh** Georgia State University

Rajiv Sabherwal University of Arkansas

Raghu Santanam Arizona State University

Radhika Santhanam University of Oklahoma

**Jason Thatcher** Clemson University

**Andrew Wasser** Carnegie Mellon University

### The IBIT Report

The IBIT Report is a publication for the members of the Fox School's Institute for Business and Information Technology. IBIT reports provide actionable knowledge to industry based on rigorous academic research and vendor neutral analysis. Each report focuses on an important topic of interest to our members.

ibit.temple.edu

### About the Job Index

The AIS-Temple Fox School Information Systems Job **Index** is the only systematic assessment of IS placement, demographics, type of jobs, search, acceptance, geographical patterns, and knowledge level of more than 2100 information systems (IS), management information systems (MIS), and computer information systems (CIS) recent graduates from 58 universities across the nation.

isjobindex.com

### Sponsors -

Thanks to the following organizations for making the 2017 report possible.





### This special issue of The IBIT Report published by:

#### Institute for Business and Information Technology

Fox School of Business, Temple University 1810 N. 13th Street, 210 Speakman Hall

Philadelphia, PA 19122

E-mail: ibit@temple.edu | Web: ibit.temple.edu | 215.204.5642

In partnership with:

#### **Association for Information Systems**

P.O. Box 2712

Atlanta, GA 30301-2712 USA

E-mail: onestop@aisnet.org | Web: www.aisnet.org

No part of this publication may be reproduced, stored in a retrieval system or transmitted in any form or by any means, electronic, mechanical, photocopying, recording, scanning or otherwise, except as permitted under Sections 107 or 108 of the 1976 United States Copyright Act, without the prior written permission of the Publisher. General inquiries and requests to the Publisher for permission should be addressed to Institute for Business and Information Technology, Fox School of Business, Temple University, 210 Speakman Hall (006-00), 1810 N. 13th Street, Philadelphia, PA 19122, USA, 215-204-5642, or ibit@temple.edu.

© 2017 The IBIT Report - AIS | Temple Fox School

## Report Highlights

- 4 2017 IS Snapshot
- 6 Participating Colleges & Universities
- 8 Profile of an IS Student
- 10 Salaries & Offers Overview
- 12 Salaries & Offers by Region
- 13 Representation by Gender & International Students
- 14 Representation by Industry
- 16 Salaries & Offers by Industry
- 17 Salaries & Offers by Job Type
- 18 Placement Experience
- 19 Offer—Acceptance & Internships
- 20 Knowledge Level vs. Salary
- 21 Top & Bottom 3 Knowledge Self Ratings
- 22 About the Authors





#### STUDENT HIGHLIGHTS



Page 17: Information Security Analyst for Bachelor's and Software/Application Development jobs for Master's **receive the highest salaries**. Data/Analytics jobs are the most common.



Page 19: An internship almost doubles the likelihood of getting a job offer.



### PARENT HIGHLIGHTS



Page 10: Salaries for IS graduates are **higher than typical business majors** for both Bachelor's and most Master's degrees.



Page 18: Bachelor's IS placement is **more than 50% higher** than the national cumulative placement rate.



### **FACULTY HIGHLIGHTS**



Page 20: IS Bachelor's received **significantly higher salary offers** when they report advanced IS, business, and foundational knowledge in contrast to just awareness or literacy.



Page 18: Placement for Master's IS students was **significantly lower at graduation** than in previous years but caught up at the six month mark.



### **EMPLOYER HIGHLIGHTS**



Page 19: Fairness is the **most important reason** that graduates accept or reject a job offer.



Page 13: The percentage of females in IS are **about double** compared to other STEM fields such as Computer Science.

## 2017 IS Snapshot

### About the IS Industry

Information Systems (IS) professionals apply and develop Information Technology (IT) in organizations, and comprise a significant portion of the IT labor market.

#### WHO ARE THESE PROFESSIONALS AND WHAT DO THEY DO?

- System and Business Analysts
- Application & Software Developers
- Data Analysts
- Chief Information Officers (CIO) & Chief Technology Officers (CTO)

They focus on **technology** and a domain of application and are experts in developing, applying, modifying, and strategizing technology to leverage new IT enabled opportunities. IS professionals work with other business professionals relying on computer scientists and engineers to create platforms while focusing on applying requirements and integrating technologies to design solutions that solve business problems and lead digital strategy & innovation.

### The 2017 IS Job Market is Healthy



### **Job Placement Rate**

6-Months after Graduation Graduation

Bachelor's: **74% 85%** Master's: 39% 74%



### Confidence in **Job Market**

Bachelor's: 68% Master's: 52%



### Average Salary

Bachelor's: **\$62,820** Master's: **\$72,517** 

### Bachelor's in IS

A bachelor's in IS is in the top 5 business degrees and top 10 degrees overall demanded by employers. (Nace, 2018)



### Master's in IS

A master's in IS is among the top 5 graduate degrees demanded by employers. (Nace, 2018)

### **ABOUT THE IS JOB MARKET**

In 2017, there were an estimated 3 million jobs in the U.S. relevant to IS.

There are approximately **1,300 IS programs** in the U.S., which are typically offered in **Business Schools**, as well as in a few standalone Information Schools or integrated with Computer Science. IS programs are classified as **STEM** and are typically called:

- Management Information Systems (MIS)
- Information Systems (IS)
- Computer Information Systems (CIS)



The recruitment, mindset, education, demographics, career paths, skills, and jobs of IS professionals are different and yet remain poorly understood. Despite its large and growing size, the IS labor market is largely hidden because it is mixed with computer scientists and computer engineers.

### IS Students are Happy About Their Future Jobs



Average IS salaries have increased about 9% since 2015.



**Enthusiasm about** Job Offer

Bachelor's: 81% Master's: 60%



Offer from Appealing **Organization** 

> Bachelor's: 84% Master's: 74%

### Participating Colleges & Universities by REGION

Thanks to 34 universities across the nation that agreed to formally participate in the IS Job Index.















































**Business School** UNIVERSITY OF COLORADO **DENVER** 

UNIVERSITY OF ARKANSAS. Sam M. Walton College of Business





















### Profile of an IS Student FAST FACTS

Based on 2140 respondents from 58 universities across the nation.



### **UNDERGRADUATE**

Age 23

About 2.75 Years of Experience

### **GRADUATE**

Age 28

About 4.5 Years of Experience



The 2017 IS graduating class is about 60% male.



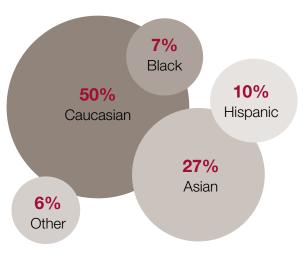


The percentage of female IS graduates is up 7 percentage points from 2013.

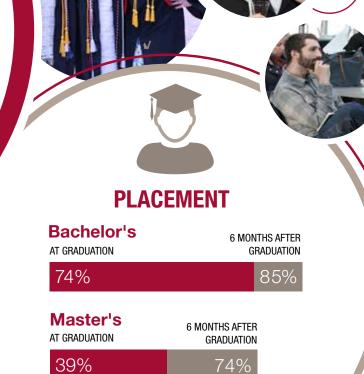
> Read more about the slowly vanishing gender gap in IS on page 13.



In 2017, the Bachelor's graduating class is about half White and increasingly Asian.



Read more about how IS student's ethnicities compare to other fields and about Master's students on page 13.

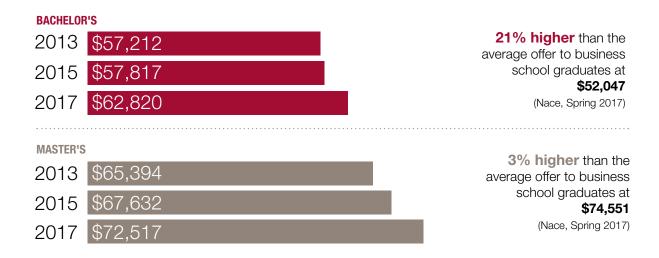


Read more about what impacts placement on pages 13, 18 and 19.

74%


### Salaries & Offers overview

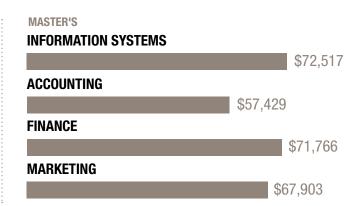
The average offer increased for both bachelor's and master's students from 2013 to 2017.



Salaries for IS graduates are higher than typical business majors for both Bachelor's and most Master's degrees. (Nace, 2017)

Overall, IS salaries are **growing slowly** in contrast to the high demand and high placement.









CASE STUDY

### AmerisourceBergen Corporation

AmerisourceBergen is a global pharmaceutical sourcing and distribution services firm focused on improving patient access to products and enhance patient care. Ranked #11 on the Fortune 500, the firm has \$145 billion in annual revenue with about 19,000 employees.

Dale Danilewitz, currently executive vice president and chief information officer has been leading the digital transformation of the firm since 2012. Danilewitz's vision is to create an enablement culture so that the 1,000 or so IT employees (plus about 1,000 contractors) are focused on business outcomes, services, engagement with customers in the field, and stay open to challenging norms and taking risks.

Under Danilewitz's leadership, the firm has made a concentrated effort to recruit and engage the next generation of IT workers out of college. IT drives its own talent strategy, focusing on information systems programs that tend to produce well-rounded graduates compared to computer science. The firm values digital natives with expertise in technology as well as communication, problem solving, and a desire to engage with others.

According to Danilewitz "the younger generation is attracted to firms with purpose" so the healthcare mission and values of AmerisourceBergen are a positive in recruitment, while the company wide digital transformation generates excitement. It is also important to remain authentic with new hires by showing consistency and sincerity of purpose (e.g., by engaging in community service), while allowing motivated high performers to express themselves in special projects.

The talent strategy is about building for the long-term. It recognizes that the younger generation are more direct about their needs, will move jobs frequently so the strategy is more about creating a positive environment for high performers than

about retention statistics. Still, the overall retention numbers are above the industry norm. The strategy also focuses on partnerships with select academic institutions to engage prospective hires early through an extensive internship program

as well as mentorship, projects, and speaking in classes.

AmerisourceBergen®

Location and space are important aspects of recruitment. New offices are close to public transportation and urban areas.

Location and space are important aspects of recruitment. New offices are close to public transportation and urban areas, while workspaces are more open to support agile and collaborative work that requires informal interaction.

There is also recognition of work-life balance in that employees have some flexibility on their hours, however, according to Danilewitz "workers also need to understand that engagement is difficult to achieve at home." The corporate network is open to day-to-

day personal 'life' activities such as social media and banking, recognizing that the distinction between home and work is becoming more fluid.

The strategy and techniques to bring in new blood have also affected established workers, who over time embraced the open spaces and other changes. For the future, and consistent with the new open culture, Danilewitz is considering replacing formal annual performance reviews with short weekly updates between managers and supervisors.

### Salaries & Offers by REGION

	MOVEMENT From ↓	PATTERNS To ↑	BACHELOR'S SALARY	SALARY 2015	\$ CHANGE 2013
PACIFIC	5%	37%	\$69,988	17%	26%
MOUNTAIN	34%	8%	\$61,350	28%	12%
WEST NORTH Central	14%		\$57,722		5%
EAST NORTH CENTRAL	15%	43%	\$65,652	26%	23%
NEW ENGLAND	29%	4%	\$65,760	5%	11%
MID- Atlantic	12%	49%	\$66,308	5%	22%
SOUTH Atlantic	10%	19%	\$62,994	8%	8%
EAST SOUTH CENTRAL	64%		\$52,143	-8%	-5%
WEST SOUTH CENTRAL	17%	18%	\$60,531	3%	6%

MOVEMENT PATTERNS From ↓ To ↑		MASTER'S SALARY	SALARY 2015	CHANGE 2013
	90%	\$90,847	58%	
27%	8%	\$71,531		10%
	67%	\$65,000	2%	30%
50%	79%	\$71,852	19%	14%
	75%	\$79,000	-6%	13%
59%	36%	\$73,880	-4%	33%
21%	38%	\$66,849	16%	27%
50%	38%	\$66,333	-7%	-6%
42%	16%	\$71,991	3%	11%

Notes: There was insufficient data to report on the cells with missing data. 'Move from' is location of university, 'move to' is location of accepted job.

39% of Master's and 22% of Bachelor's IS students move to a job outside the region in which they got their degree.



The East North Central region has shown consistent and significant salary increases over time of over 20% for Bachelor's and near 20% for Master's IS students.

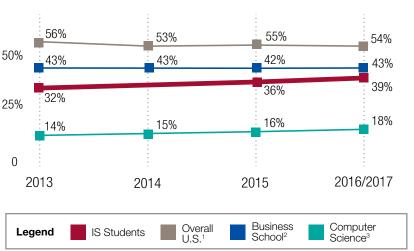


Bachelor's students in the **Mountain** region saw the highest increase in salary of 28% compared to 2015.

### Representation by GENDER AND INTERNATIONAL STUDENTS

### Female representation continues to improve year to year in IS.

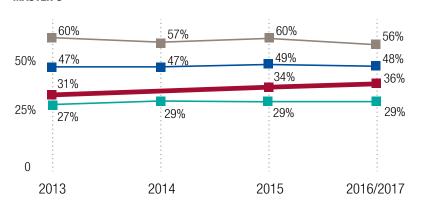
### **BACHELOR'S**



The percentage of females in IS are about double compared to other STEM fields such as Computer Science.

Gender based salary differences are statistically insignificant.4

#### **MASTER'S**

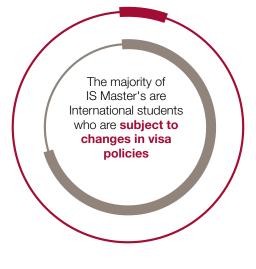


IS female job placement is higher than males for both Bachelor's (72% vs. 68%) and Master's (54% vs. 46%).

### IS Domestic vs. International Students



**Master's Degree** Master 5 Dog. 30 International Students



#### International IS Masters Placement



<sup>1.</sup> US Census Bureau, College Enrollment, October 2016 2. AACSB, Degrees Conferred, 2015-16

<sup>3.</sup> Taulbee Survey, Degrees Awarded, 2016

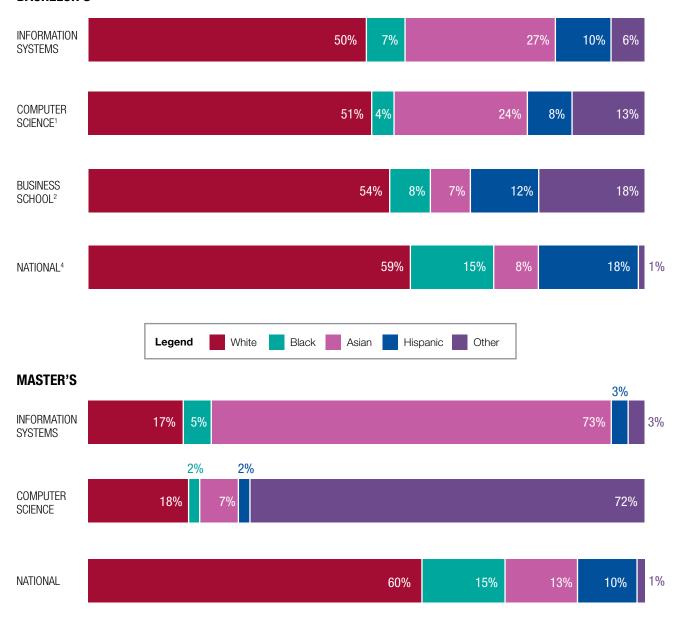
<sup>4.</sup> Independent Samples T-Test at 95% Confidence. Contact the author for further details.

### Representation by ETHNICITY

### In 2017, race based salary differences

are statistically significant<sup>3</sup>.

### **BACHELOR'S**



IS graduates include relatively more Asians and fewer Blacks and Hispanics than college students in general.

The ethnic breakdown of IS graduates is comparable to Computer Science.

Taulbee Survey, Degrees Awarded, 2016.
 AACSB, 2016-17, Undergraduate Enrollment
 Independent Samples T-Test at 95% Confidence. Contact the author for further details.

<sup>4.</sup> US Census Bureau, College Enrollment, October 2016





### Liquidhub, Inc.

LiquidHub is a digital experience service provider, co-founded by Jonathan Brassington, CEO and Partner in 2001. Their focus on technology, business services, and customer experience has led to rapid growth. Ranked #67 on Forbes list of 'most promising companies', the firm has 19 offices and about 3,000 employees worldwide.

As CEO, Brassington leads rapid growth working closely with Recruiting, which is a key entrepreneurial partner. As a professional services firm, they need talent that can contribute immediately in engaging with clients. This lends itself to a recruiting strategy that focuses more on experienced professionals rather than recent college hires, although they **Sliquidhub** do still hire college graduates.

According to Brassington, "entry-level type workers are more demanding and direct about what they need while being more open to learning and doing different kinds of things in the near term." This is in sharp contrast to the traditional model of developing a consistent set of skills over a long term. Entry level expect to change jobs every 2 years or so; "they have a 'gig'economy perspective."

The talent strategy is flexible to accommodate growth. Entry-level hires go into a leadership development program, whose goal is to get them in front of clients as soon as possible. This program has worked well, while the internship program has had mixed success primarily because of the need for client engagement. New employees of 3-5 years of experience with specific skills, certifications, vertical or horizontal industry knowledge, go into an internal resource pool managed by Recruiting, supplemented as needed by contract firms.

As part of the talent strategy, LiquidHub completely redesigned its offices around the principles of transparency, openness, and collaboration. The floor plan is open; there are no closed-door offices. Brassington's desk is out in the open - the same as the rest

Entry-level type workers are more demanding and direct about what they need while being more open to learning and doing different kinds of things in the near term.

of LiquidHub's Associates. The culture is evolving so that it is okay for others near vour desk to hear conversations that in the past would occur behind closed doors. One consequence of this change is that disagreements and debates are more visible, this in turn has caused many to refine their approach to feedback, while others that did not buy into the open culture have left the firm. According to Brassington,"in a transparent culture, influenced by the openness and directness of millennials, it is even more important to let people go that do not fit or who are poor performers." Yet, they have a relatively low turnover for a professional services firm.

Location is a major consideration in the talent strategy. Brassington believes that to acquire and retain talent, they need to provide a city location. This is especially important for millennial and entry-level employees. As the firm continues to evolve, location will remain a key consideration in acquisition and growth plans.

### Salaries & Offers by INDUSTRY

—— SALARY BY SIZE OF ORGANIZATION —		
Bachelor's Students	% of Graduates	
<b>VERY SMALL</b> (1-100 Employees) \$53,000	4%	
<b>SMALL</b> (101-1,000 Employees) \$54,448	8%	
<b>MID-SIZED</b> (1,001-5,000 Employee \$59,265	es) 11%	
<b>LARGE</b> (5,001-10,000 Employees) \$60,404	11%	
<b>VERY LARGE</b> (10,001 or more Empl \$65,397	loyees) 66%	

77% of Bachelor's and 66% of Master's IS graduates accept jobs in very large or large firms

— SALARY BY SIZE OF ORGANIZATION —		
Master's Students	% of Graduates	
<b>VERY SMALL</b> (1-100 Employees) \$57,667	5%	
<b>SMALL</b> (101-1,000 Employees) \$62,984	14%	
<b>MID-SIZED</b> (1,001-5,000 Employees) \$73,561	16%	
<b>LARGE</b> (5,001-10,000 Employees) \$68,893	8%	
<b>VERY LARGE</b> (10,001 or more Employ \$76,237	ees) 58%	

BACHELOR'S   Salary Breakdown by Industry	
INDUSTRY	% of Graduates
INFORMATION TECHNOLOGY	
\$66,314	21%
CONSUMER PRODUCTS / WHOLESALER / RETAILER / DISTRIBUTOR	
\$66,250	3%
FINANCIAL SERVICES / BANKING / ACCOUNTING	
\$63,708	15%
BUSINESS SERVICES / CONSULTING	
\$63,098	25%
INSURANCE / REAL ESTATE / LEGAL	
\$61,200	7%
BIOTECHNOLOGY / PHARMACEUTICAL / HEALTHCARE / MEDICAL	
\$60,502	7%
FEDERAL GOVERNMENT	
\$60,470	2%
MANUFACTURING	
\$56,765	4%

25% of IS Bachelors accept jobs in the Business Services / Consulting field

MASTER'S   Salary Breakdown by Industry	
INDUSTRY	% of Graduates
FINANCIAL SERVICES / BANKING / ACCOUNTING	
\$77,725	10%
INFORMATION TECHNOLOGY	
\$77,297	27%
CONSUMER PRODUCTS / WHOLESALER / RETAILER / DISTRIBUTOR	
\$72,222	5%
BUSINESS SERVICES / CONSULTING	
\$69,808	13%
MANUFACTURING	
\$68,992	7%
BIOTECHNOLOGY / PHARMACEUTICAL / HEALTHCARE / MEDICAL	
\$65,768	6%
EDUCATION	
\$63,695	6%

### Salaries & Offers by JOB TYPE

#### BACHELOR'S | Salary Breakdown by Job Type

JOB CATEGORY

INFORMATION SECURITY ANALYSTS

\$70,591

OTHER IT/IS JOB CATEGORY

\$68,872

**SOFTWARE / APPLICATIONS DEVELOPERS** 

\$66,589

INFORMATION TECHNOLOGY ADVISORS / CONSULTANTS

\$65,338

PROJECT MANAGERS

\$60,936

DATA ANALYTICS

\$61.896

**COMPUTER SYSTEMS ANALYSTS** 

\$61,542

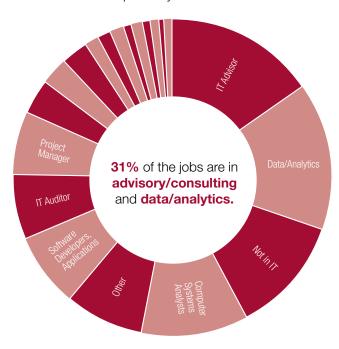
**INFORMATION TECHNOLOGY AUDITORS** 

\$59,515

COMPUTER SUPPORT SPECIALIST

\$43,034

Bachelor's salaries for Data, Security Analysts, and Application Developers have grown 34%, 21%, and 18% respectively since 2013



In 2013, 31% of Bachelor's IS students received Systems Analyst offers, in 2017 this was down to 11%.

### MASTER'S | Salary Breakdown by Job Type

JOB CATEGORY

#### **SOFTWARE / APPLICATIONS DEVELOPERS**

\$92,050

#### **INFORMATION TECHNOLOGY ADVISORS / CONSULTANTS**

\$79,235

#### PROJECT MANAGERS

\$76,385

### **DATA ANALYTICS**

\$71,263

### INFORMATION SECURITY ANALYSTS

\$67.300

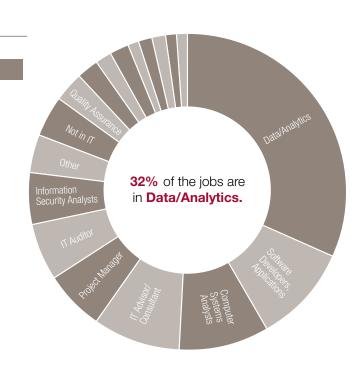
#### **COMPUTER SYSTEMS ANALYSTS**

\$66.763

### INFORMATION TECHNOLOGY AUDITORS

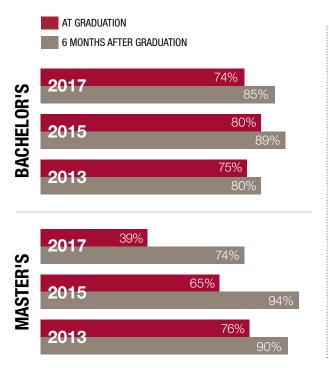
\$62,409

Master's salaries for Software Application Developers have grown 49% since 2013



### Placement & Experience

#### Job Placement



Bachelor's IS placement of 74% upon graduation and 85% six months post graduation is **significantly higher** than the national cumulative placement rate of 49%<sup>3</sup>.

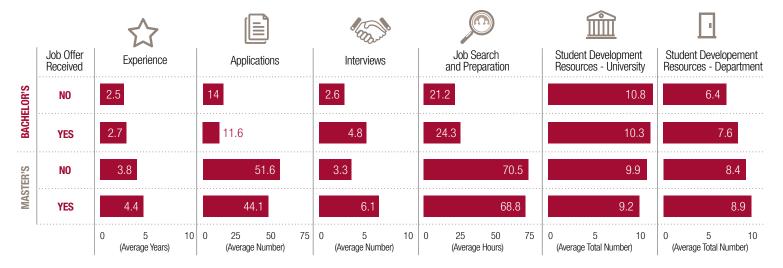
In 2017, placement for Master's IS students was significantly lower at graduation than in previous years but caught up at the six month mark.

Confidence in the job market has gone down from 70% in 2015 to 52% in 2017 in Master's IS graduates.

Placement in IS continues to do well over the last 5 years.

Departmental student development resources matter more for Bachelor's IS students than overall university resources

#### **What Impact Offers?**



<sup>^</sup> Placement is based on student's reporting their job status at the time the survey was administered. The survey was distributed to the graduating or recently graduated students of each participating university during April - May 2017. Offers received after a particular student completed the survey are not reflected in the above analysis.

<sup>3.</sup> NACE 2017 Student Survey Report

### Offer—Acceptance & Internships

### Why BACHELOR'S Accept/Reject Offers



### Why MASTER'S Accept/Reject Offers



#### **DEFINITIONS**

JOB: Challenging, interesting, enjoy, freedom

JOB FIT: Looking for, match, skills, requirements

**COMPENSATION:** Salary, bonuses, benefits

ORGANIZATION: Size, location, coworkers, supervisor, facilities, environment

VALUES: Culture, work/life, values

**REPUTATION:** Reputation, distinctive, prestigious

**RECRUITER:** Answer questions, knowledgeable, informative, valuable

Doggive Offers

PROCESS FAIRNESS: Timeliness, fairness, respect, helpfulness

### **HOW DO INTERNSHIPS EFFECT OFFERS?**

	Internships	Receive	Offers
Si		NO	YES
LOR	0	48%	16%
BACHELOR'S	1	36%	39%
BA(	2	12%	26%
	>2	4%	20%

67% of Bachelor's IS graduates have 1 or more internships

2.2 times more likely to get a job offer1

84% of the offers went to students with 1 or more internships

	iiiteiiisiiips	neceive (	711612
S		NO	YES
ER	0	56%	35%
MASTER'S	1	26%	39%
È	2	14%	16%
	>2	4%	12%

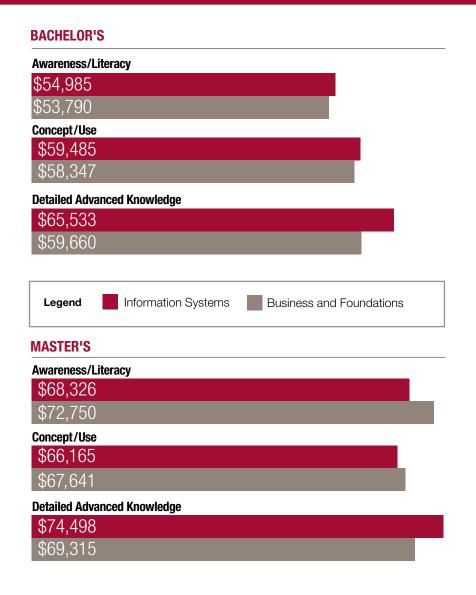
Internehine

49% of Master's IS graduates have 1 or more internships

1.7 times more likely to get a job offer<sup>2</sup>

65% of the offers went to students with 1 or more internships

### Knowledge Level vs. Salary



SKILL LEVEL DESCRIPTIONS

#### LITTLE KNOWLEDGE

#### **AWARENESS**

Define, list characteristics, name components, list advantage/disadvantages

#### **LITERACY**

Can compare and contrast, explain, execute, define capabilities, describe interrelations, describe framework

#### **CONCEPT/USE**

Can use, communicate the idea of, form abstraction, extrapolate, list concepts, comprehension and ability to use the knowledge

### **DETAILED** UNDERSTANDING/ **APPLICATION ABILITY**

Detailed understanding, search for and apply correct solution, design and implement, apply the principles, can select the right thing and use

### **ADVANCED**

Develop, originate, construct, evaluate, judge relative value

Source: Topi et al. "IS 2010 Curriculum Guidelines..." CAIS, 2010

It Does Pay to Study: IS Bachelor's received significantly higher salary offers when they report advanced IS, business, and foundational knowledge in contrast to just awareness/literacy<sup>1</sup>

#### KNOWLEDGE DEFINITIONS

#### IS KNOWLEDGE

- > Improving Organizational Processes
- > Exploiting Opportunities Created by Technology Innovations
- > Understanding and Addressing Information Requirements
- > Designing and Managing Enterprise Architecture
- > Identifying and Evaluating Solution and Sourcing Alternatives
- > Software Development
- > Securing Data and Infrastructure
- > Understanding, Managing, and Controlling IT Risks

#### **BUSINESS AND FOUNDATIONAL KNOWLEDGE**

- > Improving Organizational Processes
- > Exploiting Opportunities Created by Technology Innovations
- > Understanding and Addressing Information Requirements
- > Designing and Managing Enterprise Architecture
- > Identifying and Evaluating Solution and Sourcing Alternatives
- > Software Development
- > Securing Data and Infrastructure
- > Understanding, managing, and controlling IT Risks

Source: Adapted from Topi et al. (2010) "IS 2010: Curriculum Guidelines..." CAIS, Vol. 26, Article 18, 2010

### Top and Bottom 3 Knowledge Self Ratings

### **BACHELOR'S**

0047

			2017	2015	2013
က		1	Communication	Communication	Communication
OP		2	Analytical and Critical Thinking	Analytical and Critical Thinking	Analytical and Critical Thinking
$\vdash$		3	Leadership and Collaboration	Leadership and Collaboration	Leadership and Collaboration
က		1	Securing Data and Infrastructure	Securing Data and Infrastructure	Securing Data and Infrastructure
MO		2	Designing and Managing Enterprise Architecture	Software Development	Designing and Managing Enterprise Architecture
BOT1	1	3	Software Development	Designing and Managing Enterprise Architecture	Identifying and Evaluating Solution and Sourcing Alternatives

IS Bachelor's and Master's are consistently confident about their communication, leadership, collaboration, analytical, and critical thinking skills.

Verbal and written communication, problem solving, and ability to work in a team are the top skills that employers seek in candidates<sup>2</sup>

0040

### **MASTER'S**

		2017	2015	2013
<b>ო</b>	1	Communication	Communication	Communication
인	2	Analytical and Critical Thinking	Analytical and Critical Thinking	Analytical and Critical Thinking
<b> </b>	3	Leadership and Collaboration	Leadership and Collaboration	Understanding and Addressing Information Requirements
က	1	Securing Data and Infrastructure	Securing Data and Infrastructure	Securing Data and Infrastructure
		Securing Data and Infrastructure	Securing Data and Infrastructure	Securing Data and Infrastructure
MOTT	2	Understanding Managing and Controlling IT Risks	Designing and Managing Enterprise Architecture	Understanding Managing and Controlling IT Risks
<b>8 W</b>	3	Designing and Managing Enterprise Architecture	Software Development	Identifying and Evaluating Solution and Sourcing Alternatives

### About the Authors



### Dr. Munir Mandviwalla

Dr. Munir Mandviwalla is Associate Professor of Management Information Systems at the Fox School of Business, Temple University. He is also the Executive Director of the Institute for Business and Information Technology. Dr. Mandviwalla has published articles on collaborative systems, social media, virtual teams, software training, peer review, globalization, and universal access and use. His most recent work includes studies of design science, social media strategy, broadband policy, and industry academic collaboration.

His publications have appeared in *Management Information* Systems Quarterly (MISQ), Information Systems Research (ISR), ACM Transactions on Computer Human Interaction, Journal of Management Information Systems (JMIS), Journal of the Association for Information Systems (JAIS), Information Systems Journal (ISJ), MIS

Quarterly Executive (MISQE), Decision Support Systems (DSS), Small Group Research, Communications of the ACM (CACM), and Public Administration Review.

His work has been supported by grants from the National Science Foundation (NSF), SIM Advanced Practices Council, Lockheed Martin, Bell Atlantic, IBM, Microsoft Corporation, CIGNA Corporation, Advanta Corporation, Lotus Development Corporation, and Lilly Endowment, Inc. Mandviwalla has taught the capstone course for the BBA in MIS at the Fox School, and the introduction to information systems course for the Fox School's MS Digital Innovation in Marketing, EMBA, and MBA programs. He has also taught executive education seminars on systems thinking for major firms such as NBCUniversal and QVC.

In 2000, IBM selected him for their Faculty Partnership Award in recognition for contributions to E-Business teaching and research. In 2002, The Claremont Graduate University recognized him with their Alumni Hall of Fame award. He received the Association for Information Systems Award for Outstanding Contribution to Information Systems Education in 2016. The students in the MS Digital Innovation in Marketing program selected him as Faculty of the Program in 2016.



### **Dr. Crystal Harold**

Dr. Crystal Harold (PhD, Industrial/Organizational Psychology, George Mason University) is an Associate Professor in the Department of Human Resource Management at the Fox School of Business, Temple University. Prior to joining the Fox School of Business, she was an Assistant Professor in the Purdue School of Science at IUPUI and also worked as a Strategic Human Resources Consultant for numerous governmental agencies such as the Air Force, The National Geospatial-Intelligence Agency (NGA), and Department of the Interior (DOI).

Her research focuses on issues related to employee recruitment (in particular the role of PE fit and fairness) and the impact of management practices and characteristics that engender perceptions of workplace fairness and counterproductive

behaviors. Her work appears in top OB/HRM outlets including Journal of Applied Psychology, Personnel Psychology, Journal of Management, and Journal of Organizational Behavior. She serves on the editorial boards of Personnel Psychology and the Journal of Occupational and Organizational Psychology. Findings from her research have been discussed in numerous media outlets including the CBS Early Show, Strategy + Business, The Telegraph, and The Chronicle of Higher Education. Dr. Harold was awarded a 2005 APA Dissertation Award and the HUMRRO Fellowship in I/O Psychology. In recognition of her research and teaching accomplishments, she was recently appointed a Cigna Research Fellow, a Dean's Teaching Fellow, and the Adrisani-Frank Undergraduate Teaching Award.



### Maria Boggi

Maria Boggi is a rising junior studying Management Information Systems in the Fox School of Business, Temple University. She is in the Fox and University Honors program, a member of Phi Theta Kappa and Beta Gamma Sigma Honor societies, and the Dean's

At the start of her collegiate path, Maria started an alternative spring break program with the Norristown Crisis Intervention center to help educate students on the importance of mental health and provide opportunities to give back to the community. Professionally, Maria has worked as a server at Del Frisco's and Capital Grille restaurant groups where she rose to develop training programs for others and innovations to exceed guest expectations.

She recently received a university wide Creative Arts, Research and Scholarship (CARAS) grant to study the information systems job market. On track to graduate in 2019, Maria is currently working as a research assistant and diamond peer teacher. In the summer of 2017, Maria will intern at PwC's Philadelphia office as a Risk Assurance Advance Associate.

### The IBIT Report

The IBIT Report is a publication for the members of the Fox School's Institute for Business and Information Technology. IBIT reports provide actionable knowledge to industry based on rigorous academic research and vendor neutral analysis. Each report focuses on an important topic of interest to our members.

ibit.temple.edu

Thanks to the following organizations for making the 2017 report possible.





### Learn more at isjobindex.com



